

Allianz Money Market US \$ - AT - USD

US \$ money market fund

Investment Objective

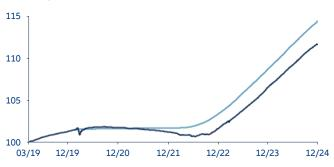
The fund invests in money-market instruments of the two highest short-term rating categories as well as in bank deposits. Government money-market instruments may also be acquired if they have an investment-grade rating. Developing-country investments are not permissible. The individual instruments may have a remaining term to maturity of no more than two years and a maximum interest-matching period of 397 days. The duration (median period for which capital is tied up) of the fund is a maximum of 6 months. Foreign-currency positions are hedged against USD. The investment aims are the preservation of capital and a return in USD in line with the USD money market.



Fund Manager
Lars Dahlhoff

Performance

Since Inception 1



■ Fund (base value = 100) ■ Benchmark (base value = 100)

Performance History (%) 1

	YTD	1M	3M	1Y	3Y p.a.	5Y p.a.	S. Inc. p.a.	2019	2020	2021	2022	2023	2024
Fund	4.83	0.23	0.93	4.83	3.33	1.97	1.92	1.27	0.48	-0.53	0.41	4.80	4.83
Benchmark	5.40	0.40	1.20	5.40	4.07	-	-	-	-	0.07	1.66	5.18	5.40

Past performance does not predict future returns.

Key Information

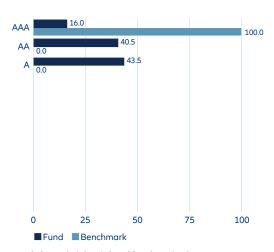
ISIN	LU1956015348		
Bloomberg Ticker / Reuters Ticker	ALMMATU LX / ALLIANZGI01		
Benchmark	SOFR (in USD)		
EU SFDR Category ²	Article 8		
Management company	Allianz Global Investors GmbH, Luxembourg		
Investment manager	Allianz Global Investors GmbH		
Custodian bank	State Street Bank International GmbH - Luxembourg branch		
Launch date	03/15/2019		
Net assets ³	18.78 mn. USD		
Share class volume	1.78 mn. USD		
Financial year end	12/31		
Registered for sale in	DE, LU		
Number of Holdings	48		

Risk/ Return Ratios

	3 Years	5 Years
Alpha (%)	-0.74	_
Beta	1.20	_
Coefficient of correlation	0.94	_
Information ratio	-2.83	_
Sharpe ratio ⁴	-1.43	-0.98
Treynor ratio	-0.83	_
Tracking error (%)	0.26	-
Standard Deviation (%) 5	0.69	0.76

Portfolio Structure 6

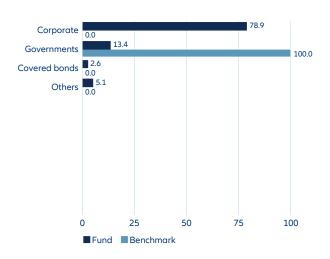
Rating Breakdown (%) (weighted by duration) 8



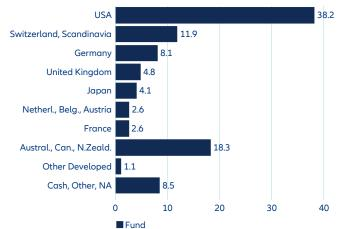
Top 10 Holdings (%) 7

Total	26.96
CHEVRON CORP FIX 3.326% 17.11.2025	2.65
ASTRAZENECA PLC FIX 3.375% 16.11.2025	2.65
TORONTO-DOMINION BANK FIX 0.000% 24.01.2025	2.65
BANK OF NOVA SCOTIA VAR 02.03.2026	2.68
WESTPAC BANKING CORP VAR 26.08.2025	2.69
SVENSKA HANDELSBANKEN AB REGS VAR 15.06.2026	2.70
STATE STREET CORP VAR 03.08.2026	2.70
MIZUHO FINANCIAL GROUP VAR 22.05.2026	2.70
AUST & NZ BANKING GROUP REGS VAR 03.07.2025	2.70
TREASURY BILL ZERO 02.10.2025	2.84

Issuer/type of issue Breakdown (%) (weighted by duration)



Country/Location Breakdown (%) (weighted by market value)



Fee Structure

All-in fee in % p.a. ⁹	0.70
TER (%) 10	0.71

Key Figures

Yield to worst (%) **	4.31
Yield to Maturity (%) 12	4.36
Eff. Duration incl. derivatives and cash	0.22
Average rating	AA-
Average nominal return (%)	3.31

Opportunities

- + Money market-related yields
- + Relatively high degree of price stability
- + Currency gains against investor currency possible

Risks

- Money market rates vary
- Price declines cannot be ruled out
- Currency losses against investor currency possible

FOR FUND DISTRIBUTORS AND PROFESSIONAL INVESTORS ONLY

- 1) Calculated at the net asset value, excl. front-end load, distributions reinvested. Calculation according to method as defined by BVI, the German Fund Companies Association.

 Any front-end loads reduce the capital employed and the performance.
- 2) This fund has been classified as an Article 8 under SFDR: EU Sustainable Finance Disclosure Regulation. Information accurate at time of publishing. Investors should take into account all the characteristics and/ or objectives of the fund as described in its prospectus and Key Investor Document (regulatory allianzgi.com).
- 3) If the currency in which the past performance is displayed differs from the currency of the country in which the investor resides, then the investor should be aware that due to the exchange rate fluctuations the performance shown may be higher or lower if converted into the investor's local currency.
- 4) The Sharpe ratio states the relationship between the return generated by the fund and the investment risk. The fund's excess return versus the risk-free market rate is compared to volatility. Negative values are not meaningful.
- 5) Volatility measures the fluctuation range of the fund's performance over a specified period of time.
- $\,$ 6) $\,$ This is for guidance only and not indicative of future allocation.
- 7) Securities mentioned in this document are for illustrative purposes only and do not constitute a recommendation or solicitation to buy or sell any particular security. These securities will not necessarily be comprised in the portfolio by the time this document is disclosed or at any other subsequent date.
- 8) Breakdown based on best available rating for each security. Data published by index provider may differ due to different calculation methodologies.
- 9) The all-in fee includes the expenses previously called management, administration and distribution fees. Any payment of a trail fee by the management company to a distribution partner will be effected from the all-in fee.
- 10) TER generally: Total cost (except transaction costs) charged to the fund during the last financial year. TER for funds-of-funds: The costs incurred by the fund itself (except transaction costs). Since the fund held other investment units ("target funds") in the reporting period, further costs, charges and fees may have been incurred at the level of the target fund.
- 11) Yield-To-Worst represents the lowest potential yield that an investor could theoretically receive on the bond up to maturity if bought at the current price (excluding the default case of the issuer). The yield to worst is determined by making worst-case scenario assumptions, calculating the returns that would be received if worst-case scenario provisions, including prepayment, call or sinking fund, are used by the issuer (excluding the default case). It is assumed that the bonds are held until maturity and interest income is reinvested on the same conditions. The yield to worst is a portfolio characteristic; in particular, it does not reflect the actual fund income. The expenses charged to the fund are not taken into account. As a result, the yield to worst does not predict future returns of a bond fund.
- 12) The yield to maturity of a bond indicates what capital growth p.a. is theoretically possible up to maturity, if bought at the current price. In addition to coupon income, any price gains/losses up to repayment of the bond are taken into account. The yield to maturity of a fund is the weighted average of the yield to maturity of all the bonds that are held. It is assumed that the bonds are held until maturity and interest income is reinvested on the same conditions. The yield to maturity is a portfolio characteristic; in particular, it does not reflect the actual fund income. The expenses charged to the fund are not taken into account. As a result, the yield to maturity is not suitable as an indicator of the future performance of a bond fund.

Important information

The sub-fund is not for sale to or for the benefit of any U.S. person.

Investing involves risk. The value of an investment and the income from it may fall as well as rise and investors might not get back the full amount invested. The volatility of fund unit/share prices may be increased or even strongly increased. Past performance does not predict future returns. If the currency in which the past performance is displayed differs from the currency of the country in which the investor resides, then the investor should be aware that due to the exchange rate fluctuations the performance shown may be higher or lower if converted into the investor's local currency. This is for information only and not to be construed as a solicitation or an invitation to make an offer, to conclude a contract, or to buy or sell any securities. The products or securities described herein may not be available for sale in all jurisdictions or to certain categories of investors. This is for distribution only as permitted by applicable law and in particular not available to residents and/or nationals of the USA. The investment opportunities described herein do not take into account the specific investment objectives, financial situation, knowledge, experience or specific needs of any particular person and are not guaranteed. The Management Company may decide to terminate the arrangements made for the marketing of its collective investment undertakings in accordance with applicable de-notification regulation. The views and opinions expressed herein, which are subject to change without notice, are those of the issuer companies at the time of publication. The data used is derived from various sources, and assumed to be correct and reliable at the time of publication. The conditions of any underlying offer or contract that may have been, or will be, made or concluded, shall prevail. For a free copy of the sales prospectus, incorporation documents, daily fund prices, Key Information Document, latest annual and semi-annual financial reports, contact the issuer at the address indicated below or regulatory.allianzgi.com. Please read these documents, which are solely binding, carefully before investing. This is a marketing communication issued by Allianz Global Investors GmbH, www.allianzgi.com, an investment company with limited liability, incorporated in Germany, with its registered office at Bockenheimer Landstrasse 42-44, 60323 Frankfurt/M, registered with the local court Frankfurt/M under HRB 9340, authorised by Bundesanstalt für Finanzdienstleistungsaufsicht (www.bafin.de). Allianz Global Investors GmbH has established branches in France, Italy, Spain, Luxembourg, Sweden, Belgium and the Netherlands. Contact details and information on the local regulation are available here (www.allianzgi.com/Info). The Summary of Investor Rights is available in English, French, German, Italian and Spanish at https://regulatory.allianzgi.com/en/investors-rights. The duplication, publication, or transmission of the contents, irrespective of the form, is not permitted; except for the case of explicit permission by Allianz Global Investors GmbH.

Shares of the Funds are only available for certain non-U.S. persons in select transactions outside the United States, or, in limited circumstances, otherwise in transactions which are exempt in reliance on Regulation S from the registration requirements of the United States Securities Act of 1933, as amended and such other laws as may be applicable. This document does not constitute an offer to subscribe for shares in the Fund. This document should not be provided to retail investors in the United States or to the public in any jurisdiction where it would be unlawful to offer, to solicit an offer, or to sell such shares. This document is directed at professional/sophisticated investors and is for their use and information. The offering or sale of Fund shares may be restricted in certain jurisdictions. For information regarding jurisdictions in which the Funds are registered or passported, please contact your Voya sales representative. Fund shares may be sold on a private placement basis depending on the jurisdiction. This document should not be used or distributed in any jurisdiction, other than those in which the Funds are authorized, where authorization for distribution is required. Voya is authorized by the Fund to facilitate the distribution of shares in certain jurisdictions through dealers, referral agents, sub-distributors, and other financial intermediaries. Any entity forwarding this material to other parties takes full responsibility for ensuring compliance with applicable securities laws in connection with its distribution.

Voya Investment Distributor, LLC (VID) serves as the exclusive distributor of Allianz Global Investors GmbH (AllianzGI) managed Allianz Global Investors funds sold through intermediaries based in the U.S. and Canada to clients residing outside of the U.S. or Canada. VID is a broker-dealer registered with the U.S. Securities and Exchange Commission (SEC) and member of the Financial Industry Regulatory Authority (FINRA). Voya Investment Management and VID are not affiliates of AllianzGI.